

Simple Perfection



HAND / POWER / HYDRAULIC / AIR WINCHES • DAVIT CRANES Winona, MN USA I www.thern.com



FIRST MATE

FIRST MATE 5PF5 SERIES

Easily lift up to 850 lbs (385 kg)

Thern winches and cranes work harder to make your work easier!

Set up a Thern Davit Crane and take it EASY!

EASY ON YOUR BACK

Easily lift and position loads up to 850 lbs (385 kg) and up to 76 ft (23.1 m) below base.

Longer lifts available.

Thern First Mate can be configured with a Thern spur gear or worm gear hand winch for short lifts or a Thern power winch for long lifts.

EASY ON YOUR BUDGET

Powerful and affordable - Lift heavy loads more economically than alternative methods. Install multiple bases - Quickly fold down crane and move from station to station or mount on wheel base and take the crane to your task.

EASY SET-UP AND TAKE DOWN

Pedestal, flush or wall mount bases are simply anchored to existing pump stations, floor slabs or other solid surfaces with four anchor bolts. Crane installs in minutes with no tools necessary.

Simple installation allows mounting on roof tops, trucks, boats, docks, silos, towers and more!





FEATURES AND BENEFITS





WELDED STEEL CONSTRUCTION

Crane and base fabricated from heavy duty structural steel that meets ASTM standards.

CORROSION RESISTANT FINISHES

Powder coating is standard on crane. Four optional finishes available.

ADJUSTABLE BOOM ANGLE

3 convenient positions for operation.

PORTABLE

Crane quickly folds down and locks for storage or transport.

360° ROTATION

Bearing on bottom of mast allows smooth and easy rotation while under load.

• HEADACHE BALL (Optional)

Keeps cable taut when no load is attached. Sold separately.

WIRE ROPE ASSEMBLY

Available in a variety of lengths in galvanized and stainless steel. Sold separately.

OUICK MOUNT WINCH (fig. 4)

Once attached to bracket, the winch can be quickly mounted or removed from crane.

EASY ASSEMBLY & DISASSEMBLY

Clevis style stainless steel pins allow for easy assembly, quick boom adjustments and disassembly - No tools necessary.

CRANE STANDARDS

Meets CE and relative ASTM standards.







Provide a variety of mounting solutions. Sold separately.





FINISH AND WINCHES

FIRST MATE **SERIES**

FINISHES

Crane Finishes for First Mate Series

All cranes come standard with Electrostatic Powder Coat red finish. Four optional finishes also offered are Galvanized, 304 or 316 Stainless Steel, and corrosion-resistant Epoxy. Custom colors are available per customer request - Please contact factory.



304 SS

316 SS

EPX

Finish	Code	Model Number	Options	Description
Powder Coat (Red)	RED	5PF5	Standard N/C	Red electrostatic powder coating applied to all cranes - Good
Galvanized	GAL	5PF5G	Optional/Extra	An economical choice that provides extra protection - Better
304 Stainless Steel	304SS	5PF5S	Optional/Extra	Electro-polished for added protection - Best
316 Stainless Steel	316SS	5PF5S316	Optional/Extra	A higher level of corrosion protection - Premium
Epoxy (Gray)	EPX	5PF5X	Optional/Extra	3-part epoxy is impact, fire, water, and slip-resistant - Premium

WINCHES

For First Mate Series





Hand Winches

Winch	Winch Model No.	Description	Finish	Approx. Ship Weight
M1	M4022PB-K	Spur gear hand winch with brake	Zinc Plated	17 lbs 7.7 kg
M2	4WM2V-K	Worm gear hand winch with brake	Red Enamel	42 lbs 19.1 kg
M2X	4WM2VEGRA-K	Worm gear hand winch with brake	Epoxy Paint (Gray)	42 lbs 19.1 kg
M3	M4042PBSS-K	Stainless steel spur gear hand winch with brake	Stainless Steel	24 lbs 10.9 kg

All hand winches include disc brake for load control and steel gear covers to protect gears and help prevent injuries. NOTE: Worm gear requires more turns with less effort than a spur gear winch.

Electric Winches

Electric Winch	Model No.	Line Speed 1st Layer Full Drum		Finish	Power	Control (Pendant)	Appr Ship W			
E2	4WP2V-K	8 fpm	13 fpm	Enamel Paint	115 Volt, AC, Single Phase	6 ft	85 lbs	39 kg	(
E2X	4WP2VEGRA-K	8 fpm	13 fpm	Epoxy Paint	115 Volt, AC, Single Phase	6 ft	85 lbs	39 kg		
E4	4777-K	13 fpm	22 fpm	Enamel Paint	115 Volt, AC Single Phase	6 ft	110 lbs	50 kg	_4	
E4X	4777EGRA-K	13 fpm	22 fpm	Epoxy Paint	115 Volt, AC Single Phase	6 ft	110 lbs	50 kg		
E4DC	4777DC-K	13 fpm	22 fpm	Enamel Paint	12 Volt, DC	10 ft	105 lbs	48 kg		
E4XDC	4777DCEGRA-K	13 fpm	22 fpm	Epoxy Paint	12 Volt, DC	10 ft	105 lbs	48 kg		

All electric winches mount on boom via quick mount bracket and are equipped with internal break for load control.





E4DC

BASES AND WIRE ROPE



Pedestal

Wall Mount

Base

Extension

BASES (sold separately) For First Mate Series

Finish

Galvanized

Epoxy Paint Approximate

Ship Weight

Powder Coat Paint

304 Stainless Steel

316 Stainless Steel

Select the appropriate base(s) for your application from the chart below. Matching your crane with multiple bases provides optimal worksite flexibility and an economical solution for servicing multiple lift stations.

Wall

5BW5

5BW5G

5BW5S

5BW5S316

5BW5X

23 lbs

(10.4 kg)

Wheel

5BR5

77 lbs

(35 kg)







Wheel Base



Pedestal

5BP5

5BP5G

5BP5S

5BP5S316

5BP5X

21 lbs

(9.5 kg)

Flush

5BF5

5BF5G

5BF5S

5BF5S316

5BF5X

21 lbs

(9.5 kg)

Wire Rope	Galvanized A	ircraft Cable	304 Stainless	s Steel Rope	316 Stainless Steel Rope		
Length .	3/16" Dia	1/4" Dia.	3/16" Dia.	1/4" Dia.	3/16" Dia.	1/4" Dia.	
Wire Rope Ratings*	1200 lbs (544 kg)	2000 lbs (907 kg)	1000 lbs (454 kg)	1800 lbs (816 kg)	800 lbs (363 kg)	1400 lbs (635 kg)	
20 ft - 6 m	WA19-20NS	WA25-20NS	WS19-20NS	WS25-20NS	WSS19-20NS	WSS25-20NS	
28 ft - 8.5 m	WA19-28NS	WA25-28NS	WS19-28NS	WS25-28NS	WSS19-28NS	WSS25-28NS	
36 ft - 10.9 m	WA19-36NS	WA25-36NS	WS19-36NS	WS25-36NS	WSS19-36NS	WSS25-36NS	
45 ft - 13.7 m	WA19-45NS	WA25-45NS	WS19-45NS	WS25-45NS	WSS19-45NS	WSS25-45NS	
60 ft - 18.2 m	WA19-60NS	WA25-60NS	WS19-60NS	WS25-60NS	WSS19-60NS	WSS25-60NS	
75 ft - 22.8 m	WA19-75NS	WA25-75NS	WS19-75NS	WS25-75NS	WSS19-75NS	WSS25-75NS	
90 ft - 27.4 m	WA19-90NS	-	WS19-90NS	-	WSS19-90NS	-	

Thern winches and cranes are sold without wire rope. However, we carry top quality wire rope assemblies optimally designed for use with our winches and cranes. The assemblies above are equipped with a swaged ball fitting and swivel hook (Enamel w/Galvanized rope or Stainless Steel with SS rope)

*Based on 3.5:1 design factor

NOTE: 1/8" wire rope is available with a reduced load rating. Please contact the factory.

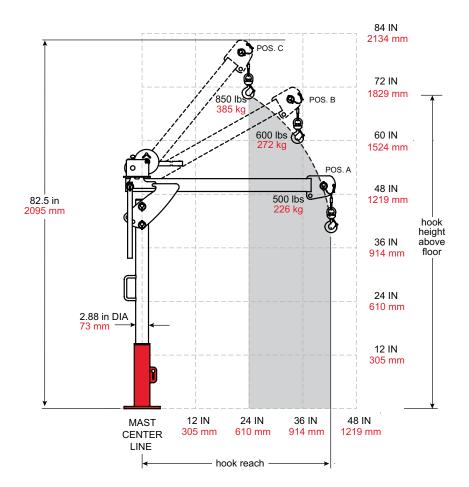




DIMENSIONS

FIRST MATE SERIES

First Mate 5PF5 Series on Pedestal Base





Pedestal Base

First Mate 500 Pedestal Base 5BP5 5BP5

5BP5G 5BP5S 5BP5S316 5BP5X



7 in 8.12 in 178 mm 206 mm

-4x.56 in [14 mm] dia hole

First Mate 500 Reach & Height Above Floor

Boom Position	Hook	Reach	Hook Height						
	(in)	(mm)	(in)	(mm)					
А	42	1066	40	1016					
В	35	889	60	1524					
С	24	609	70	1778					

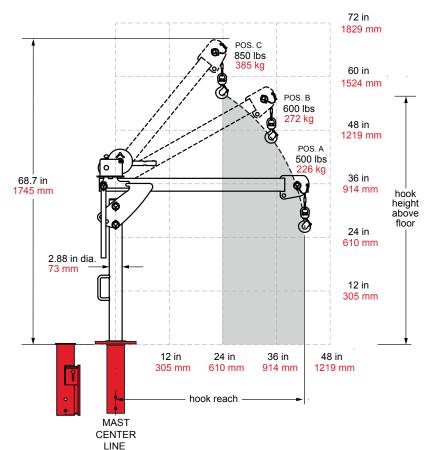
Dimensions are for reference only and subject to change without notice.



DIMENSIONS



First Mate 5PF5 Series on Flush or Wall Mount Base

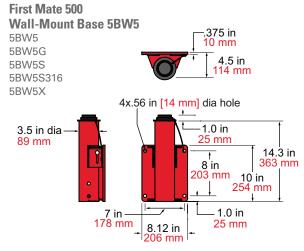


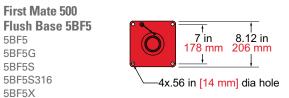
First Mate 500 Flush or Wall Mount Reach & Height Above Floor

Boom Position	Hook	Reach	Hook Height			
	(in)	(mm)	(in)	(mm)		
А	42	1066	26	660		
В	35	889	46	1168		
С	24	609	56	1422		

Dimensions are for reference only and subject to change without notice.

Flush or Wall Mount Base







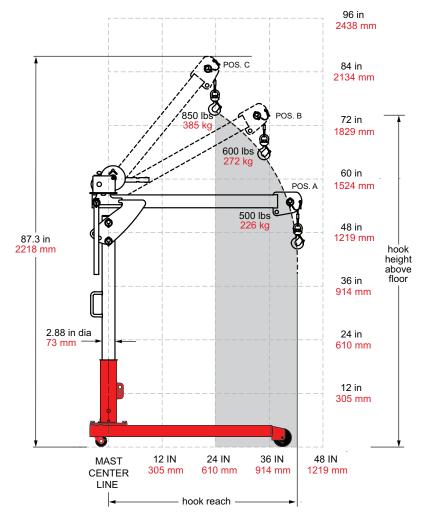




DIMENSIONS

FIRST MATE

First Mate 5PF5 Series on Roll Base



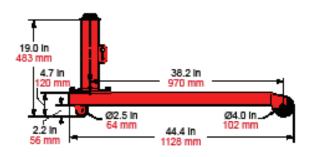
IMPORTANT: Crane DOES NOT rotate in base when assembled in 5BR5 wheel base.

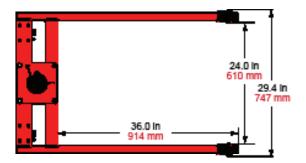
First Mate
Upright Reach & Height
Above Floor on Roll Base

Boom Position	Hook	Reach	Hook Height			
	(in)	(mm)	(in)	(mm)		
А	42	1066	44.5	1130		
В	35	889	64.5	1638		
С	24	609	74.5	1892		

Dimensions are for reference only and subject to change without notice.

Roll Base 5BR5





IMPORTANT: It is the owner's or operator's responsibility to determine the suitability of the equipment to its intended use. Study all applicable codes, manuals, and regulations. Be sure to read the Owner's Manual supplied with the equipment before operating it.



PERFORMANCE

FIRST MATE SERIES

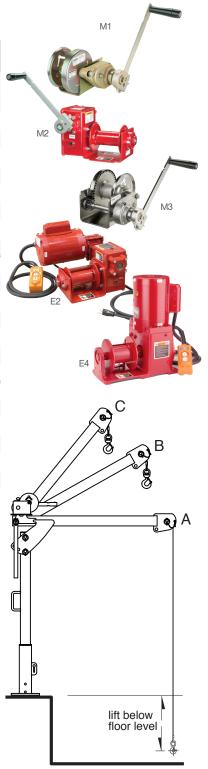
First Mate 5PF5 Series Lift Below Floor ² Level with Pedestal Base

	Lift Be				Rope eteter		Rope gth ³			Winch figurat		
Minim	um (C)	Maxim	um (A)					M1	M2	М3	E2	E4
(ft)	(m)	(ft)	(m)	(in)	(mm)	(ft)	(m)					
6	1.8	9	2.7	1/8	3	20	6.0	Х	-	-	-	-
14	4.2	17	5.1	1/8	3	28	8.5	Х	-	-	-	-
22	6.7	25	7.6	1/8	3	36	10.9	Х	-	-	-	-
31	9.4	34	10.3	1/8	3	45	13.7	Х	-	-	-	-
46	14.0	49	14.9	1/8	3	60	18.2	Х	-	-	-	-
61	18.5	64	19.5	1/8	3	75	22.8	Х	-	-	-	-
76	23.1	79	24.0	1/8	3	90	27.4	Х	-	-	-	-
For lo	ng lifts (U	p to 289')	please c	ontact fac	ctory							
6	1.8	9	2.7	3/16	5	20	6.0	Х	-	Х	-	Х
14	4.2	17	5.1	3/16	5	28	8.5	Х	-	Х	-	Х
22	6.7	25	7.6	3/16	5	36	10.9	Х	-	Х	-	Х
31	9.4	34	10.3	3/16	5	45	13.7	Х	-	Х	-	Х
46	14.0	49	14.9	3/16	5	60	18.2	-	-	Х	-	Х
61	18.5	64	19.5	3/16	5	75	22.8	-	-	Х	-	Х
76	23.1	79	24.0	3/16	5	90	27.4	-	-	Х	-	X
6	1.8	9	2.7	1/4	6	20	6.0	-	Х	Х	Х	Х
14	4.2	17	5.1	1/4	6	28	8.5	-	Χ	Х	Х	Х
22	6.7	25	7.6	1/4	6	36	10.9	-	Х	Х	Х	Х
31	9.4	34	10.3	1/4	6	45	13.7	-	Χ	Х	Х	Х
46	14.0	49	14.9	1/4	6	60	18.2	-	Х	-	Х	Х
61	18.5	64	19.5	1/4	6	75	22.8	-	Х	-	Х	Х



0 0 . 0 0										
Boom Position	Load Rating³ 1/8" Dia. wire rope		Load Rating ³ 3/16" and 1/4" Dia. wire rope		Hook Reach		Hook Height			
	(lb)	(kg)	(lb)	(kg)	(in)	(mm)	(in)	(mm)		
А	500	226	500	226	42	1066	40	1016		
В	570	258	600	272	35	889	60	1524		
С	570	258	850	385	24	609	70	1778		

¹ Lift below floor level varies depending on boom position and base configuration. For longer lifts please contact factory.





² Performance Characteristics are for standard products referred to in this manual. Non-standard products may vary from the original design. Contact Thern, Inc. for this information.

³ Load Rating with 7x19 Galvanized Aircraft Cable. Load Rating may be reduced with other rope types.

ACCESSORIES

ACCESSORIES FOR FIRST MATE

Thern offers a variety of accessories designed to protect your equipment and make operating your portable davit crane as efficient and trouble-free as possible.

BASE INSTALLATION HARDWARE

A torque controlled expansion anchor especially suited to seismic and cracked concrete applications.

ZINC PLATED STEEL ANCHOR KIT

AN50A-5 - 4 Hilti® Zinc plated Steel fasteners, nut and washer with type 316 stainless steel expansion sleeve. Size: 1/2 inch x 5.50 inch STL KB-TZ. Approx. ship weight: 1.40 lb (0.64 kg).

304 STAINLESS STEEL ANCHOR KIT

AN50A-5S - 4 Hilti® Type 304 stainless steel anchor body, nut and washer with type 316 stainless steel expansion sleeve. Size: 1/2 inch x 5.50 inch SST304 KB-TZ Approx. ship weight: 1.40 lb (0.64 kg).

316 STAINLESS STEEL ANCHOR KIT

AN50A-5S316 - 4 Hilti® Type 316 stainless steel anchor body, nut, washer and expansion sleeve. Size: 1/2 inch x 5.50 inch SST316 KB-TZ. Approx. ship weight: 1.40 lb (0.64 kg).

DRILL DRIVE KIT

ED300-DW11 - 120 VAC, 11.5 AMP, 300rpm drill-motor to power drive the hand winch. Only available for cranes configured with the M2 winch option. Includes 1-1/8" hex drive socket.

5Px5 SERIES ROTATIONAL LOCK

Optional rotation lock holds crane position at 30° increments. Available in stainless steel.

HEADACHE BALL

Keeps cable taut when no load is attached. Attach to cable.

- HB10-12-25 Painted Steel, 1/8 to 1/4 inch wire rope.
 Approx. ship weight: 9.96 lb (4.52 kg).
- HB10S-12-25 Polished 304 Stainless Steel, 1/8 to 1/4 inch wire rope.
 Approx. ship weight: 10.19 lb (4.62 kg).

CABLE SPOOL

• RW50 - Keeps wire rope neat and safe when not in use. 316 stainless steel reel winds up wire rope when detached from crane. Suitable for wire ropes up to 5/16 diameter, capacity will vary. Not designed to hold a load. Rated capacity: 50 lbs. Approx. ship weight: 14.0 lb (6.35 kg).

WIRE ROPE CAPACITIES


 3/16 in wire rope
 140 ft

 1/4 in wire rope
 75 ft

 5/16 in wire rope
 50 ft

WIRE ROPE KEEPER

 RK19-25S - 304 Stainless steel metal bracket attaches to base or other structure to hold free end of the wire rope when detached from crane. Not designed to hold a load. Approx. ship weight: 1.00 lb (0.45 kg).

















OPTIONS

ADDITIONAL OPTIONS FOR FIRST MATE SERIES

Thern offers a variety of additional options you can choose to enhance your davit crane.

FACTORY LOAD TEST

Upon request, Thern can test your crane prior to shipping, up to 125% of rated load.

• EXTENDED 5-YEAR WARRANTY

Extend our standard 2-year warranty to 5 years.

• PE STAMP - PROFESSIONAL ENGINEER STAMP

Available upon request at time of order.

CE MARK

Available upon request at time of order, CE mark for products sold into the European union.

ATEX CLASSIFICATION

Specially rated for use in explosive settings. Available upon request at time of order.

WINCH COVER

Canvas cover that fits all hand winches. Protects your winch from the elements when not in use.









ADDITIONAL OPTIONS FOR POWER

• POWER WINCH OPERATION

AC electric in any voltage. DC electric, hydrualic and pneumatic power winches available.

• CUSTOM ELECTRIC CONTROLS

Thern can build the high quality controls you need to operate your equipment.

DRILL-DRIVEABLE WINCH

A worm gear hand winch is also available for operation with a 400 rpm max drill motor option.

• LIMIT SWITCH

Add an emergency safety shut-off to ensure safe operation.

CUSTOMIZATION AVAILABLE FOR FIRST MATE SERIES

Customization is available for almost all Thern products and should always be performed by our engineers to assure the changes meet our stringent quality standards. Below are some of our more common customization requests. Only factory modifications are covered under warranty.

• LONGER LIFT DISTANCES

Customized winch and crane configurations to accommodate longer lifts.

CUSTOM COLORS & FINISHES

Custom colors and finishes are available to match your unique application

EXTENDED BOOM AND MASTS

Thern can extend mast heights and boom lengths to fit your needs

• RELOCATE THE WINCH

The winch can be relocated to fit confined spaces or height restrictions

SPECIAL BASES

Custom bases or mounting requirements can be manufactured to meet your unique situation













Thern, Incorporated

World Headquarters
5712 Industrial Park Road Winona, MN USA
TF: 1-800-843-7648
Phone: 1-507-454-2996
www.thern.com

Thern Europe

Bedrijvenpark Twente 454e 7602 KM Almelo The Netherlands Phone: +31-546-898-380 europe@therneurope.eu